INTERNATIONAL JOURNAL OF PLANT, ANIMAL AND ENVIRONMENTAL SCIENCES

VOLUME-2, ISSUE-3, JULY-SEPT-2012

ISSN 2231-4490 www.ijpaes.com

Received: 11th Mar-2012

Copy Rights @ 2012

Revised: 16th Mar-2012

Coden : IJPAES

Accepted: 20th Mar-2012

Research Article

INFLUENCE OF WATER DEFICIT ON OIL AND PROTEIN ACCUMULATION IN SOYBEAN GRAINS

Kazem Ghassemi-Golezani*and Somayeh Farshbaf-Jafari

Department of Plant Eco-physiology, Faculty of Agriculture, University of Tabriz, Iran *Corresponding author, e-mail: <u>golezani@gmail.com</u>

ABSTRACT: A randomized complete block (RCB) design with three replications was arranged to evaluate soybean response to different irrigation treatments (I_1 , I_2 and I_3 : irrigation after 70, 110 and 150 mm evaporation from A pan, respectively) in 2009. Sowing density was 64 seeds per square meter. All plots were irrigated immediately after sowing and irrigation treatments were applied after seedling establishment. The highest grain filling duration was recorded for plants under I_1 , followed by those under I_3 and I_2 , respectively. However, grain filling rate under I_2 and maximum grain weight under I_3 were slightly higher than those under other irrigation treatments. High number of grains per plant under I_2 resulted in production of smaller grains. Oil percentage of soybean under all irrigation treatments increased, but protein percentage decreased with proceeding of grain development. Water deficit caused a decrease in oil percentage and increase in protein percentage. Oil and protein yields per unit area had significant positive correlation with grain yield per unit area. Therefore, decreasing oil and protein yields per unit area under severe water stress was attributed to the large reductions in grain yield per unit area.

Keywords: Grain filling, grain yield, oil, protein, soybean, water deficit

INTRODUCTION

Soybean (*Glycine max* L.) is one of the most important protein and oil seed crops throughout the world. Its oil is the largest component of the world's edible oils. Soybean seed contains 18-22% oil and 40-48% protein. The world production of edible oils consists of 30% soybean. It is an ingredient of more than 50% of the world's high protein meal [23, 36, 3, 43]. Grain yield of soybean may be limited by environmental stresses such as water deficit [13, 15].

Water stress is one of the most common environmental stresses that affects growth and development of plants [42, 41, 7]. Drought stress is a permanent constraint to agricultural production in many countries, and an occasional cause of losses of agricultural production [11, 44]. Many researchers believe that amount of crop water use determine plant growth and development. Meanwhile plants may injure under non optimal access of water at any stage [10, 13, 15]. Drought stress severely limits growth and development of plants by affecting different metabolic processes such as CO2 assimilation, oil and protein synthesis [38]. Almost 90% of plant dry weight is resulted from CO₂ assimilation during photosynthesis [5, 39, 24, 22, 34]. The reduction of photosynthesis under drought stress is appeared to be associated with disturbance in biochemical reactions [20]. When stomata are closed due to drought or high temperature, the available CO₂ in intercellular space (Ci) would be reduced, leading to reduced electron transport capacity and restricted assimilation potential [31, 6].

Final grain weight is the result of grain filling rate during the linear phase and the duration of this period. Grain filling rate was described as the accumulation of seed dry matter per unit time, which vary among varieties and had a positive correlation with final grain weight [25, 21]. Shortening of grain filling period due to water stress [17] and decrease of transferring assimilates into grains due to drought stress [33] are two major reasons for reduction of soybean grain weight. Soybean seed protein and oil contents may be also influenced by water stress [37]. Thus, this research was carried out to evaluate variation in grain filling rate and duration, oil and protein accumulation, yield and yield components of soybean in response to different irrigation treatments.

MATERIALS AND METHODS

Seeds of soybean were obtained from Agricultural Research Institute, Khoy, Iran. A randomized complete block (RCB) design with three replications was used to evaluate soybean response to different irrigation treatments (I₁, I₂ and I₃: irrigation after 70, 110 and 150 mm evaporation from A pan, respectively) in 2009. Each experimental unit consisted of six rows with 4.5 m length. Sowing density was 64 seeds per square meter. Seeds were sown at a depth of 3 cm of a sandy-loam soil. All plots were irrigated immediately after sowing. Irrigation treatments were applied after seedling establishment. Weeds were controlled by hand weeding during crop growth and development.

During grain filling, seven harvests were made at five days intervals, beginning 33 days after flowering. Grains of each sample were oven-dried at 75°Cfor 48 hours and then grain dry weight was determined. A two piece model was used to describe the pattern of grain filling on mother plant:

W=
$$\begin{cases} a+bt \quad t < t_m \\ a+bt_m \quad t=t_m \end{cases}$$

Where w is the grain dry weight (g), t is time after flowering (days), t_m is time of mass maturity (days), a is the intercept of the regression line and b is the slope of the regression line which determines the rate of grain filling. Duration of grain filling was calculated as:

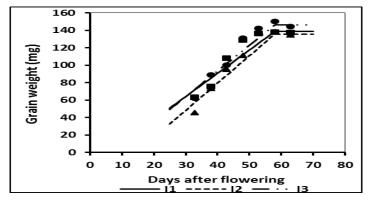
EFP= MGW/ GFR

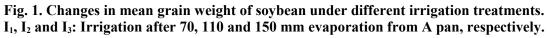
Where *EFP* is effective filling period, *MGW* is maximum grain weight and *GFR* is grain filling rate. Percentages of oil and protein for each sample were measured, using a seed analyzer (model: *Zeltex* ZX-50). Regression models were used to describe the grains oil and protein accumulation. At final harvest, grains per plant, grain yield per unit area and oil and protein yield per unit area for each treatment at each replicate were also determined.

Analysis of variance of the data appropriate to the experimental design and comparison of means at $p\leq0.05$ were carried out, using MSTATC software. SAS and Excel softwares were used for regression analysis and drawing figures, respectively.

RESULTS AND DISCUSSION

Mean grain weight of soybean increased with increasing grain filling period up to about 58 days after flowering and thereafter, no changes in grain weight were observed. However, grain filling rate and duration and also maximum grain weight varied among irrigation treatments. The highest grain filling duration was recorded for plants under I_1 , followed by those under I_3 and I_2 , respectively. In contrast, grain filling rate under I_2 and maximum grain weight under I_3 were slightly higher than those under other irrigation treatments (Figure 1).





Kazem Ghassemi-Golezani and Somayeh Farshbaf-Jafari Copyrights@2012 IJPAES ISSN 2231-4490

The highest number of grains per plant was obtained under I_2 (irrigation after 110 mm evaporation) followed by I_1 and I_3 (irrigation after 70 and 150 mm evaporation) (Figure 2). High number of grains per plant under I_2 resulted in production of smaller grains (Figure 1). This is also reflected in significant negative correlation of grains per plant with maximum grain weight (Table 1). Therefore, photo-assimilation directed to more grains under I_2 and resulted in production of comparatively smaller grains (Figure 1). Flowering stage is one of the most sensitive growth stages to environmental stress, especially to water stress. Water deficit stress during the early reproductive development stage increase the flower and pod abortion [19, 28, 32] and decrease grain number per plant, but plant may produce large grains.

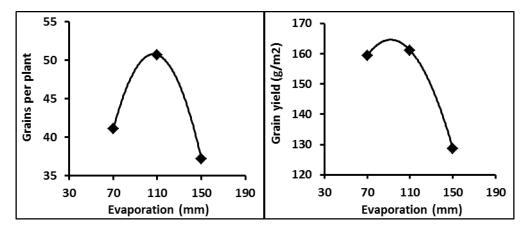


Fig. 2. Changes in grains per plant and grain yield per unit area of soybean under different irrigation treatments. Irrigation after 70, 110 and 150 mm evaporation from A pan.

Traits	1	2	3	4	5	6	7
1-Grain filling rate (mg/day)	1						
2-Effective filling period (day)	-0.491	1					
3-Maximum grain weight (mg)	0.625	0.365	1				
4-Grains per plant	-0.078	-0.721*	-0.725*	1			
5-Grain yield (gm ⁻²)	-0.093	-0.356	-0.419	0.738*	1		
6-Oil yield (gm ⁻²)	-0.256	-0.354	-0.585	0.810***	0.976**	1	
7-Protein yield (gm ⁻²)	0.087	-0.325	-0.205	0.640	0.968**	0.900**	1

*, **: Significant at p≤0.05 and p≤0.01, respectively.

Large reductions in number of grains per plant under severe water limitation (Table 1) resulted in considerable decrease in grain yield per unit area (Figure 2). Abortion of flowers and pods due to water stress in flowering and pod set stages are the main reasons for reducing number of pods and grains per plant [16, 27]. Stress, especially in the growing stage, reduces the capacity of the source plants for the source and sink are forced to balance the number of flowers and pods to reduce the stress effects. Reduction in crop yield as a result of water stress has also been reported for soybean [29, 16, 9, 14, 27, 35], wheat [45], faba bean [18] and sunflower [4].

Oil percentage of soybean under all irrigation treatments increased with improving grain development up to a point where maximum value was achieved. In contrast, protein percentage decreased with proceeding of grain development (Figure 3). Similar results were reported by Leninger and Urie [30] for safflower.

International Journal of Plant, Animal and Environmental Sciences Available online at <u>www.ijpaes.com</u> Page: 48

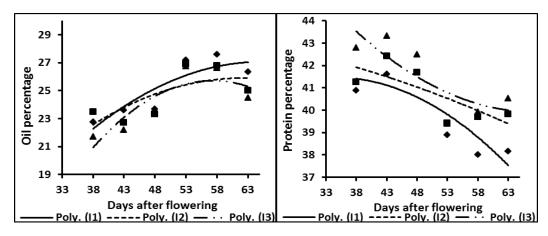


Fig. 3. Changes in grain oil and protein percentage of soybean under different irrigation treatments. I₁, I₂ and I₃: Irrigation after 70, 110 and 150 mm evaporation from A pan, respectively.

Oil percentage was decreased, but protein percentage was increased by decreasing water availability (Figure 3). Reduction of the grain oil percentage due to water deficit has also been reported in sunflower [1, 2]. Increasing grain protein percentage under water stress was also reported in chickpea [8] and wheat [26].

Oil and protein contents per grain of soybean under irrigation treatments increased with progressing grain development (Figure 4). Maximum oil and protein contents under I_1 (well irrigation) were achieved earlier than those under other irrigation treatments. Both oil and protein per grain were higher under severe water deficit (Figure 4). These superiorities were associated with the production of larger grains under I_3 , similar with that reported by Rose [40] for soybean.

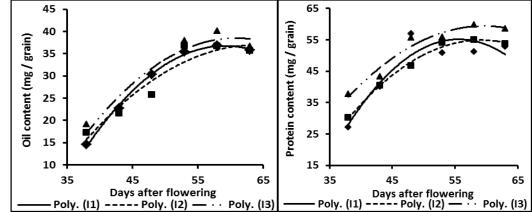


Fig. 4. Changes in grain oil and protein content of soybean under different irrigation treatments. I1, I2 and I3: Irrigation after 70, 110 and 150 mm evaporation from A pan, respectively.

Oil and protein yields per unit area under I_2 (irrigation after 110 mm evaporation) were considerably higher than those under other irrigation treatments (Figure 5). Oil and protein yields per unit area had significant positive correlation with grain yield per unit area (Table 1). Therefore, decreasing oil and protein yields per unit area under severe water stress could be mainly attributed to the large reductions in grain yield per unit area (Figure 2). This result is in general agreement with the results reported by Cober and Voldeng [12] and Behtari *et al* [9]. Since grain yield per unit area under I_1 and I_2 was almost similar (Figure 2), higher protein yield under I_2 clearly is the result of higher protein percentage of grains compared with that under I_1 (Figure 3).

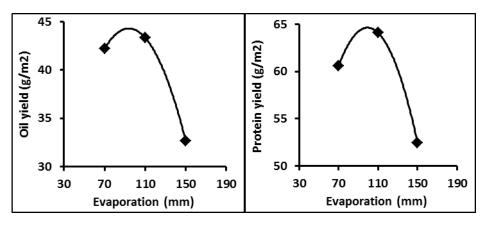


Fig. 5. Changes in oil and protein yield per unit area of soybean under different irrigation treatments. Irrigation after 70, 110 and 150 mm evaporation from A pan.

REFERENCES

- [1] Afkari Bajebaj A. 2010. Effects of water limitation on grain and oil yields of sunflower cultivars. Intl. J. Food Agric. Environ. 8:98-101.
- [2] Afkari Bajebaj A. 2011. Effects of drought stress and different densities on oil yield and biomass yield of sunflower varieties. African J. Biotechnol. 10:5608-5613.
- [3] Agarwal A K. 2007. Bio fuels (alcohols and biodiesel) applications as fuels for internal combustion engines. Progress in Energy and Combustion Sci. 33:271-233.
- [4] Alahdadi I, Oraki H, Parhizkar Khajani F. 2011. Effect of water stress on yield and yield components of sunflower hybrids. African J. Biotechnol. 10:6504-6509.
- [5] Ali S K L and Mazumdar M C. 1991. Studies on pectin content of some fruits and plant parts. Sci. Culture 57:256.
- [6] Araus J L, Amaro T, Voltas J, Nakkoul H and Nachit M M. 1998. Chlorophyll fluorescence as a selection criterion for grain yield in durum wheat under Mediterranean conditions. Field Crops Res. 55:209-223.
- [7] Aslam M, Khan I A, Saleem M D and Ali Z. 2006. Assessment of water stress tolerance in different maize accessions at germination and early growth stage. Pakistan J. Botany 38:1571–1579.
- [8] Behboudian M H, Qifu M, Turnner N C and Palta J. 2001. Reaction of chickpea to water stress: Yield and seed composition. J. Food Sci. and Agric. 81:1288-1291.
- [9] Behtari B, Behtari B, Abadiyan H. 2009. Quality and quantity responses of soybean (*Glycine max L.*) seeds to water deficit. Conference on International Research on Food security, Natural Resource Management and Rural Development. University of Hamburg.
- [10] Brown E A, Canviness C E, Brown D A. 1985. Response of selected soybean cultivars to soil moisture deficit. Agron. J. 77:274-278.
- [11] Ceccarelli S and Grando S. 1996. Drought as a challenge for the plant breeder. Plant Growth Reg. 20:149-155.
- [12] Cober E R and Voldeng H D. 2000. Developing high-protein, high-yield soybean population and lines. Crop Sci. 40:39-42.

Kazem Ghassemi-Golezani and Somayeh Farshbaf-Jafari Copyrights@2012 IJPAES ISSN 2231-4490

- [13] Daneshian J, Jonobi P. 2001. Effect of drought stress and different calcium on characters soybean. Agric. Sci. 1:95-108.
- [14] Daneshian J, Jonoubi P, Barari Tari D. 2011. Investigation of water deficit stress on agronomical traits of soybean cultivars in temperate climate. World Academy of Science, Engineering and Technology 75.
- [15] Daneshian J, Zare D. 2005. Diversity for resistance drought on soybean. J. Agric. Sci. 1: 23-50.
- [16] Desclaux D, Huynh T T and Roumet P. 2000. Identification of soybean plant characteristic that indicate the timing of drought stress. Crop Sci. 40:716-722.
- [17] Frederick J R, Camp C R and Baure P J. 2001. Drought-stress effects on branch and main stem seed yield and yield components of determinate soybean. Crop Sci. 41:759-763.
- [18] Ghassemi-Golezani K, Ghanehpoor S, Dabbagh Mohammadi Nasab A. 2009. Effects of water limitation on growth and grain filling of faba bean cultivars. J. Food Agric. and Environ. 7:442-447.
- [19] Gomma M A. 1981. Effect of plant population, nitrogen levels and water stress on two maize cultivars. Ann. Agric. Sci. 23:230-333.
- [20] Graan T and Boyer J S. 1990. Very high CO2 partially restores photosynthesis in sunflower at low water potentials. Plant 181:378-384.
- [21] Guff, R D, Hesketh J D, Nelson R L and Bernard R L. 1991. Seed growth rate, growth duration and yield in soybean. Biotronics 20:19- 30.
- [22] Hanson, A D. and Roje S. 2001. One-carbon metabolism in higher plants. Ann. Rev. Plant Physiol. and Plant Molecular Biol. 52:119-137.
- [23] Hatam M and Abbasi G O. 1994. Oil seed crops. In: Bashir, E. and R. Bantel, (Eds.), Crop Production. NBF, Islamabad, Pakistan, pp:329-390.
- [24] Hemming D J B, Criddle R S and Hansen L D. 1995. Effects of methanol on plant respiration. J. Plant Physiol. 146:193-198.
- [25] Kadhem F A, Specht J E and Williams J H. 1985. Soybean irrigation severally timed during stages R1 to R6. II. Yield component responses. Agron. J. 77:299-304.
- [26] Khaled S A. 2010. Effect of watering regime on yield and its components of (*Triticum aestivum var.* el-phateah L.). J. Plant Physiol. 5:291-294.
- [27] Kobraee S, Shamsi K, Rasekhi B. 2011. Soybean production under water deficit condition. Ann. Biological Res. 2:423-434.
- [28] Korte L L, Williams J H, Specht J E and Sorenson R C. 1983. Irrigation of soybean genotypes during reproductive ontogeny. II. Yield component responses. Crop Sci. 23:528-533.
- [29] Kpoghomou B K, Sapra V T and Beyl C A. 1990. Sensitivity to drought stress of three soybean cultivars during different growth stages. J. Agron. and Crop Sci. 164:104-109.
- [30] Leninger L N and Urie A L. 1964. Development of safflower seed flowering to maturity. Crop Sci. 44:83-87.
- [31] Liang J, Zhang J and Woog M. 1997. Can stomata closure caused by xylem ABA explain the inhibition of leaf photosynthesis under soil drying? Photosynthesis Res. 51:149-159.
- [32] Liu F M, Anderse N and Jensen C R. 2003. Loss of pod set caused by drought stress is associated with water status and ABA content of reproductive structures in soybean. Functional Plant biology 30:271-280.
- [33] Ludlow M M and Muchow R C. 1990. A critical evaluation of traits for improving crop yields in winter limited environments. Advances in Agron. 43:107-153.
- [34] Makhdum M I, Malik M N A, Din S U, Ahmad F and Chaudhry F I. 2002. Physiological response of cotton to methanol foliar application. J. Res. Sci. 13:37-43.

Kazem Ghassemi-Golezani and Somayeh Farshbaf-Jafari Copyrights@2012 IJPAES ISSN 2231-4490

- [35] Masoumi H, Darvish F, Daneshian J, Normohammadi G h and Habibi D. 2011. Effects of water deficit stress on seed yield and antioxidants content in soybean (*Glycine max L.*) cultivars. African J. Agric. Res. 6:1209-1218.
- [36] Messina M. 1997. Soy foods: Their role in disease prevention and treatment.Ch.10. In Liu, K. (eds). Soybeans: Chemistry, Technology and Utilization. Chapman and Hall, New York.
- [37] Nakasathien S, Israel W, Wilson F and Kwanyuen P. 2000. Regulation of seed protein concentration in soybean by supra-optimal nitrogen supply. Crop Sci. 40:1277-1284.
- [38] Nasirkhan M, Siddiqui H, Masroor M, Khan A and Naeem M. 2007. Salinity induced changes in growth, enzyme activities, photosynthesis, proline accumulation and yield in linseed genotypes. World J. Agric. Sci. 3:685-695.
- [39] Nonomura A M and Benson A A. 1992. The path of carbon in photosynthesis: Improved crop yields with methanol. Proc Natl Academic Science USA 89:9794-9798.
- [40] Rose I A. 1988. Effects of moisture stress on the oil and protein components of soybean seeds. Australian J. Agric. Res. 39:163-170.
- [41] Sadras V O and Milroy S P. 1996. Soil- water thresholds for the responses of leaf expansion and gas exchange: A review. Field Crops Res. 47:253-266.
- [42] Shaw R H. 1988. Climate requirement. In Sprague, G. F. and Dudley, J. W. (eds). Corn and Corn Improvement (3rd Ed.). Agronomy Series: no. 18. ASA. Madison, Wisconsin, USA. pp. 609-633.
- [43] Shi G and Cai Q. 2010. Zinc tolerance and accumulation in eight oil crops. J. Plant Nutrition 33: 997-982.
- [44] Van Heerden P D R and Kruger G H J. 2002. Separately and simultaneously induced dark chilling and drought stress effects on photosynthesis proline accumulation and antioxidant metabolism in soybean. J. Plant Physiol. 159:1077-1086.
- [45] Waraich E A, Ahmah R, Ali A and Ullah S. 2007. Irrigation and nitrogen effects on grain development and yield in wheat (*Triticum Aestivum L*.). Pakistan J. Botany 39:1663-1672.

International Journal of Plant, Animal and Environmental Sciences Available online at <u>www.ijpaes.com</u> Page: 52